


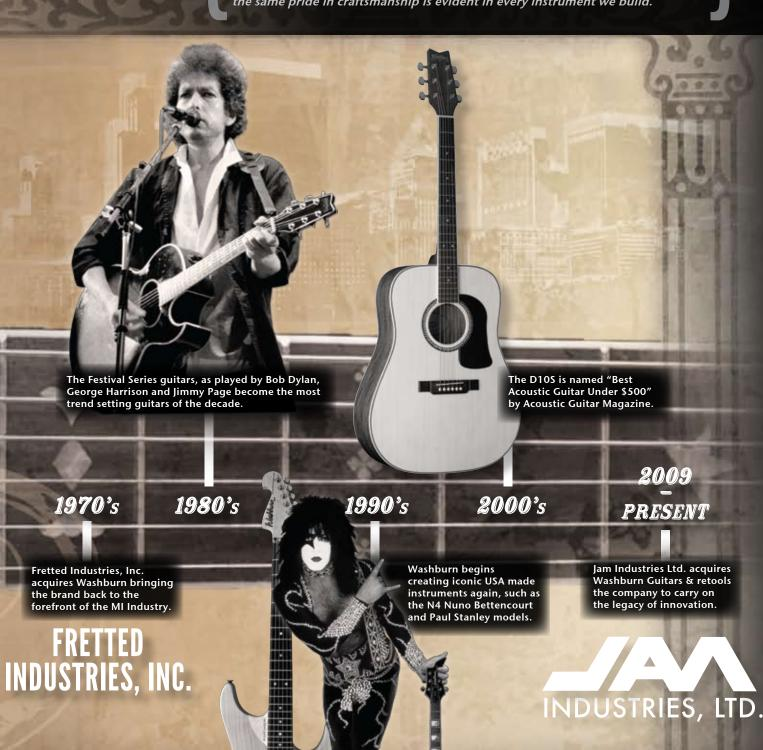
## HISTORY OF

As one of the oldest stringed instrument manufacturers in the USA, Washburn has been at the forefront of American music making for over 125 years. Washburn guitars, mandolins and banjos have all contributed to developing the American musical landscape as well as providing personal enjoyment to millions around the world. Today, as it was in 1883 when the first Washburns were produced, the same pride in craftsmanship is evident in every instrument we build.



100,000

Musical Instruments.



2





"For the price I paid, I didn't expect it to be a great guitar but when I opened it up I was very surprised by the quality and finish. Whether you are new to guitar or someone looking for a nice second axe, I don't know how you could be disappointed with this one."

FARG
APRIL 2011

#### SERIES

SIDES & BACK

Mahogany

BRACING

Quarter Sawn Scalloped Sitka Spruce Bracing

Satin Mahogany w/2 way Trussrod

FRETBOARD

Rosewood 20 Frets

INLAYS

Dot

BINDING Cream

SCALE 25.5"

**NUT WIDTH** 43mm

ROSETTE **Custom Wood Inlay** 

BRIDGE

Rosewood

NUT & SADDLE

Plastic

TUNERS **Chrome Diecast** 

STRINGS

D'Addario™



ATBM

Dreadnought / Dreadnought Cutaway w/

Dreadnought / Dreadnought Cutaway w/ **EQ4-T Electronics** 



## HERITAGE

"Performing songsmiths who want to plug in, forget about technical matters, and just play will find the WD10SCE an ideal - and inexpensiveplatform for their amplified excursions"

> - CHARLES SAUFLEY - NEW GEAR REVIEW Acoustic Guitar - Oct 2010

#### **SERIES**

FINISH

#### SIDES & BACK

Mahogany

#### BRACING

Quarter Sawn Scalloped Sitka Spruce Bracing

#### NECK

Satin Mahogany w/2 way Trussrod

#### **FRETBOARD**

Rosewood 20 Frets

#### INLAYS

Dot

#### BINDING

Cream Multi-Lam
Deluxe Models:
Maple/Abalone Purfling

#### SCALE

25.5"

#### **NUT WIDTH**

43mm

#### ROSETTE

Custom Wood Inlay Deluxe Models: Abalone

#### BRIDGE

Rosewood

#### NUT & SADDLE

Bone

#### **TUNERS**

**Chrome Diecast** 

#### STRINGS

D'Addario™



Grand Auditorium / Grand Auditorium Cutaway w/

Fishman® Isys+ Tuner/Preamp

Solid Cedar

WG16S / WG16SCE Natural

Washburn

"The WD20SCE acoustic electric model provides a variety of upscale features, like a solid spruce top and a Fishman preamp/pickup system, at a low street price that even the most down-and-out guitarist can afford."

- CHRIS GILL- SOUND CHECK: THE GEAR IN REVIEW GUITAR WORLD

#### **SERIES**

#### FINISH

**Natural Gloss** 

#### SIDES & BACK

Rosewood

#### BRACING

**Quarter Sawn Scalloped** Sitka Spruce Bracing

#### NECK

Satin Mahogany w/2 way Trussrod

#### FRETBOARD

Rosewood 20 Frets

#### INLAYS

Forest Lee Jr. Model: **Ornamental Abalone** 

#### BINDING

Cream Multi-Lam Deluxe Models/Forest Lee Jr. Model: Maple/Abalone Purfling

#### SCALE

25.5"

#### **NUT WIDTH**

43mm

#### ROSETTE

**Custom Wood Inlay** Deluxe Models: Abalone

#### BRIDGE

Rosewood

#### **NUT & SADDLE**

Bone

#### TUNERS

**Chrome Diecast** 

#### STRINGS

D'Addario™

FOREST LEE JR. ACOUSTIC BENDER





Bringing slide/pedal steel country licks to the acoustic world, the Washburn Acoustic Bender is the first Washburn acoustic guitar brandishing a bender mechanism, allowing the player to bend the B-string up a full step with a simple push down on the neck.

Washburn www.washburn.com



	COLD SHEET STATE S		
<b>IODEL</b>	MODEL	ТОР	STYLE & ELECTRONICS
0	TAHOE		
	WD20S / WD20SCE	Solid Sitka Spruce	Dreadnought / Dreadnought Cutaway w/Fishman® Isys+ Tuner/Preamp
3	WD21S / WD21SCE	Solid Cedar	Dreadnought / Dreadnought Cutaway w/Fishman® Isys+ Tuner/Preamp
	TAHOE DELUXE		
	WD25S / WD25SCE	Solid Sitka Spruce	Dreadnought / Dreadnought Cutaway w/Fishman® Isys+ Tuner/Preamp
-	WG26S / WG26SCE	Solid Cedar	Grand Auditorium / Grand Auditorium Cutaway w/Fishman® Isys+ Tuner/Preamp
	WG26SE	Solid Cedar	Grand Auditorium w/Fishman® Isys+ Tuner/Preamp
	FOREST LEE JR. ACSOUTIC BEND	ER	

Dreadnought Cutaway w/Bender & Fishman® Isys+ Tuner/Preamp

WDFLB26SCE | Solid Cedar

## AUGUSTA DELUXE SERIES

"The WD30SCE played easily and sounded crisp, full, and very well balanced. The workmanship on this guitar is impressive"

- ART THOMPSON - GEAR TEST DRIVE Guitarplayer.com - Sept 2010

#### SERIES

#### FINISH

**Natural Gloss** 

#### SIDES & BACK

Quilted Tamo Ash

#### **BRACING**

Quarter Sawn Scalloped Sitka Spruce Bracing

#### NECK

Satin Mahogany w/2 way Trussrod

#### FRETBOARD

Rosewood 20 Frets

#### INLAYS

Dot

#### **BINDING**

Cream Multi-Lam
Deluxe Models:
Rosewood/Maple/Abalone

#### SCALE

25.5"

#### **NUT WIDTH**

43mm

#### ROSETTE

Custom Wood Inlay Deluxe Models: Abalone

#### BRIDGE

Rosewood

#### NUT & SADDLE

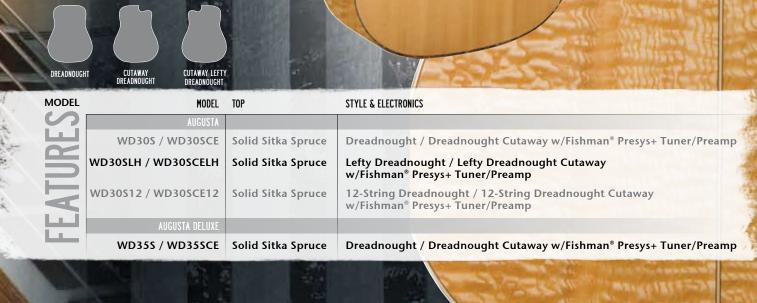
Bone

#### TUNERS

**Gold Diecast** 

#### STRINGS

D'Addario™



Washburn | www.washburn.com

& CUMBERLAND DELUXE SERIES

"This guitar is superb! Its tone, action, and looks is just simply amazing. I don't want to compare this guitar to other guitars at its price range due to the fact that this guitar should really be at least 2 or 3 times its price.
Once you pick this one up; it's really hard to put it down!"

#### **SERIES**

#### FINISH

**Natural Gloss** 

Solid Sitka Spruce

#### SIDES & BACK

Flame Maple

#### BRACING

**Quarter Sawn Scalloped** Sitka Spruce Bracing

#### NECK

Satin Mahogany w/2 way Trussrod

#### FRETBOARD

Rosewood 20 Frets

#### INLAYS

Dot

#### BINDING

Cream Multi-Lam Deluxe Models: Rosewood/Maple/Abalone

#### SCALE

25.5"

#### **NUT WIDTH**

43mm

#### ROSETTE

**Custom Wood Inlay** Deluxe Models: Abalone

#### BRIDGE

Rosewood

#### **NUT & SADDLE**

Bone

#### TUNERS

**Gold Diecast** 

#### STRINGS

D'Addario™





MODEL

WJ40S / WJ40SCE

Jumbo / Jumbo Cutaway w/Fishman® Presys+ Tuner/Preamp

WJ45S / WJ45SCE WJ45SLH / WJ45SCELH WJ45S12 / WJ45SCE12 Jumbo / Jumbo Cutaway w/Fishman® Presys+ Tuner/Preamp

Lefty Jumbo / Lefty Jumbo Cutaway w/Fishman® Presys+ Tuner/Preamp

12-String Jumbo / 12-String Jumbo Cutaway w/Fishman® Presys+ Tuner/Preamp

## SERIES SERIES

"The WD160SW has a slightly scooped-mid sound, great for recording or vocal accompaniment, as it keeps the guitar out of the way of a singer."

TOM SPAULDING - WASHBURN GUITAR REVIEW GUITAR.COM - 2011

#### SERIES

#### FINISH

**Natural Gloss** 

#### BRACING

Quarter Sawn Scalloped Sitka Spruce Bracing

#### NECK

Satin Mahogany w/2 way Trussrod

#### FRETBOARD

Rosewood 20 Frets

#### INLAYS

Offset Dot

#### SCALE 25.5"

#### **NUT WIDTH**

43mm

#### ROSETTE Abalone

BRIDGE

#### Rosewood

**NUT & SADDLE** Bone

#### TUNERS

**Chrome Diecast** 

#### STRINGS

D'Addario™

MODEL

DREADNOUGHT

MODEL WD150SW / WD150SWCE

WD160SW /

WD160SWCE

WD250SW /

Solid Sitka Spruce

Solid Sitka WD250SWCE Spruce

Solid Mahogany

Solid Cedar Solid Mahogany

SIDES & BACK

Solid Rosewood

STYLE & ELECTRONICS

Dreadnought / Dreadnought Cutaway w/Fishman® Presys Blend w/Sonicore pickup, anti-feedback control, built-in mic w/level control & endpin jack

Dreadnought / Dreadnought Cutaway w/Fishman® Presys Blend w/Sonicore pickup, anti-feedback control, built-in mic w/level control & endpin jack

Dreadnought / Dreadnought Cutaway w/Fishman® Presys Blend w/Sonicore pickup, anti-feedback control, built-in mic w/level control & endpin jack

Mahogany

BINDING

Mahogany

Rosewood



"The Venetian cutaway facilitates good access to the upper registers and the WCD18CE's treble is clear and bright enough to encourage venturing up the dusty end. Employing the services of the Fishman onboard pickup reveals a capable system providing a punchy amplified tone. The bass and treble controls work well and offer excellent tonal variations."

- STEVE HARLEY - PRODUCT REVIEW MUSICRADAR.COM - SEPT 2011

# SERIES

#### FINISH

**Natural Gloss** 

Contoured Select Spruce

#### SIDES & BACK

**Contoured Mahogany** 

#### BRACING

**Quarter Sawn Scalloped** Sitka Spruce Bracing

#### NECK

Satin Mahogany w/2 way Trussrod

#### FRETBOARD

Rosewood 21 Frets

#### INLAYS

Dot

#### BINDING

Cream Multi-Lam

#### SCALE

25.5"

#### **NUT WIDTH**

43mm

#### ROSETTE

Abalone

#### BRIDGE

Rosewood

#### NUT & SADDLE

**Graphtech Nubone** 

#### TUNERS

**Chrome Diecast** 

#### STRINGS

D'Addario™



#### MODEL

WCD18 / WCD18CE

Dreadnought / Dreadnought Cutaway w/ Fishman® Isys+ Tuner/Preamp

19

WCG18CE

Grand Auditorium Cutaway w/ Fishman® Isys+ Tuner/Preamp

Washburn WWW.WASHBURN.COM





"Washburn Guitars was just around the corner, and a big part of Maxwell Street in the early 1900s...you already know the rest of the story of Delta Blues in Sweet Home Chicago. No matter how far I've drifted...I always feel a little closer home (and what it's really all about) when I pick up this guitar," (R319SWK).

BUCKCHERRY

#### **SERIES**

FINISH Matte

BRACING

**Quarter Sawn Scalloped** Sitka Spruce Bracing

Mahogany V shape

Cream Multi-Lam/Rope Purfling

SCALE

24.75"

**NUT WIDTH** 48mm

ROSETTE Abalone

BRIDGE

Ebony

**NUT & SADDLE** 

Bone STRINGS

D'Addario™



R315K R319SWK R320SWRK R321SWR WSJ124 Vintage Spruce

Natural Spruce Vintage Solid Spruce Solid Trembesi Vintage Solid Spruce Solid Rosewood Solid Rosewood Natural Solid Spruce Trembesi

Parlor Parlor Parlor

Rosewood

20 Frets

Southern

Jumbo

Fancy **Ebony 18 Frets** n/a **Ebony 18 Frets** Tree of Life Ebony 18 Frets Tree of Life

Snow Flake

**Distressed Classical Distressed Classical** 

Classical

Grover® Sta-Tite

### CLASSICAL SERIES

"I play a wide mixture of music, ranging from classical to praise music to pop music arranged for classical guitar. The C64CE delivers for me in this area. The solid spruce top gives an intense projection, & I'm sure this will only get better with time. The tone & sound quality fit my playing style on target."

- SKAREKROW - CUSTOMER REVIEW Harmony Central

#### SERIES

#### FINISH

**Natural Gloss** 

#### **BRACING**

Quarter Sawn Scalloped Sitka Spruce Bracing

#### NECI

Mahogany WC Models: Satin Mahogany w/2 way Trussrod

#### **BINDING**

Black Multi-Lam WC Models: Rosewood

#### FRETBOARD

Rosewood 19 Frets

#### SCALE 25.5"

NUT WIDTH

#### 52mm

ROSETTE Mosaic

#### BRIDGE

Rosewood

#### STRINGS

D'Addario™



**FEATURES** 

C5 / C5CE Spruce

C40 Spruce

C44CE Spruce

C80S Solid Cedar

C64SCE Solid Spruce

C104SCE Solid Cedar

WC160SW / Solid Cedar

WC160SWCE

Mahogany Classical / Classical Cutaway w/EVT Tuner/Preamp

Mahogany

Mahogany

Rosewood

Mahogany

Rosewood

**Solid Mahogany** 

#### Classical

Classical Cutaway w/EQ4-T Tuner/Preamp

#### Classical

Classical Cutaway w/B-Band™ A3T

#### Classical Cutaway w/B-Band™ A3T

Classical / Classical Cutaway w/Fishman® Presys Blend w/Sonicore pickup, anti-feedback control, built-in mic w/level control & endpin jack Classical Chrome

#### w/Pearloid Button Classical Chrome

Classical Chrome

#### Classical Gold

Classical Gold

#### Classical Gold

Open Gear Gold Tuners w/Ebonite Buttons



"This is a great little travel companion, it sounds clear and robust for being so small. The full size fretboard is nice and feels like a really expensive acoustic and the white binding really sets off the visual appeal. The quality is outstanding, from select tonewoods to premium machine heads."

**Solid Spruce** 

#### SIDES & BACK

Mahogany

#### BRACING

Quarter Sawn Scalloped Sitka Spruce Bracing

#### NECK

Mahogany

#### FRETBOARD

Rosewood 19 Frets

#### INLAYS

Offset Dot

#### BINDING

Cream Multi-Lam

#### SCALE

23.75"

#### **NUT WIDTH** 43mm

#### ROSETTE ABS

#### BRIDGE

Rosewood

#### NUT & SADDLE

Plastic

#### TUNERS

**Chrome Open Gear** 

#### STRINGS

D'Addario™



## ACOUSTIC BASS SERIES

"I had been playing Washburn acoustic basses for a long time, and I love the sound and I love the company, but no one made an acoustic bass that had an adjustable, intonatable bridge. So after years, we finally came up with the Washburn AB40SH that has the intonatable bridge."

# FEATURES SERIES

#### FINISH

Gloss

#### BRACING

Quarter Sawn Scalloped Sitka Spruce Bracing

#### NECK

Mahogany

#### INLAYS

Signature Models: Ying Yang

#### BINDING

Cream Multi-Lam

#### ROSETTE ABS

STRINGS

D'Addario™

STU

Washburn W



MODEL	MODEL	COLOR	TOP	SIDES & BACK	STYLE & ELECTRONICS	FRETBOARD SCALE N		NUT WIDTH	NUT WIDTH BRIDGE		TUNERS
RES	AB5	Natural, B	Spruce	Mahogany	Cutaway w/Round Soundhole & QPH Preamp	Rosewood 22 Frets	32"	42mm	Rosewood	Plastic	Chrome Diecast
2	AB10	B, TS	Spruce	Mahogany	Cutaway w/Slotted Soundhole & Custom Piezo	Rosewood 23 Frets	34"	40mm	Rosewood	Plastic	Grover® Exclusive
EA	AB40	VS	Arched Spruce	Arched Maple	Cutaway w/Slotted Soundhole & Custom Piezo	Rosewood 24 Frets	34"	40mm	Monorail w/Piezo	Graphite	Grover® Exclusive
-	AB45	VS	Arched Spruce	Arched Maple	Cutaway w/Slotted Soundhole & Custom Piezo	Rosewood 24 Frets	34"	40mm	Monorail w/Piezo	Graphite	Grover® Exclusive
	STU HAMM S	IGNATURE									
	AB40SH	BCB,	Arched	Arched Maple	Arch Top Cutaway w/	Rosewood	34"	40mm	Monorail w/Piezo	Graphite	Grover®

AB40SHNK

### MANDOLIN SERIES

"Today, more and more guitar players are picking up the mandolin. They're often looking for a bigger sound and approach the instrument with a more aggressive style. The M-120 is aimed at giving them a more comfortable, high quality instrument with a "throatier" tone and more volume."

## SERIES

#### FINISH

Gloss Vintage Series:

Matte

#### SCALE 13.75"

MIIT WID

#### NUT WIDTH 28mm

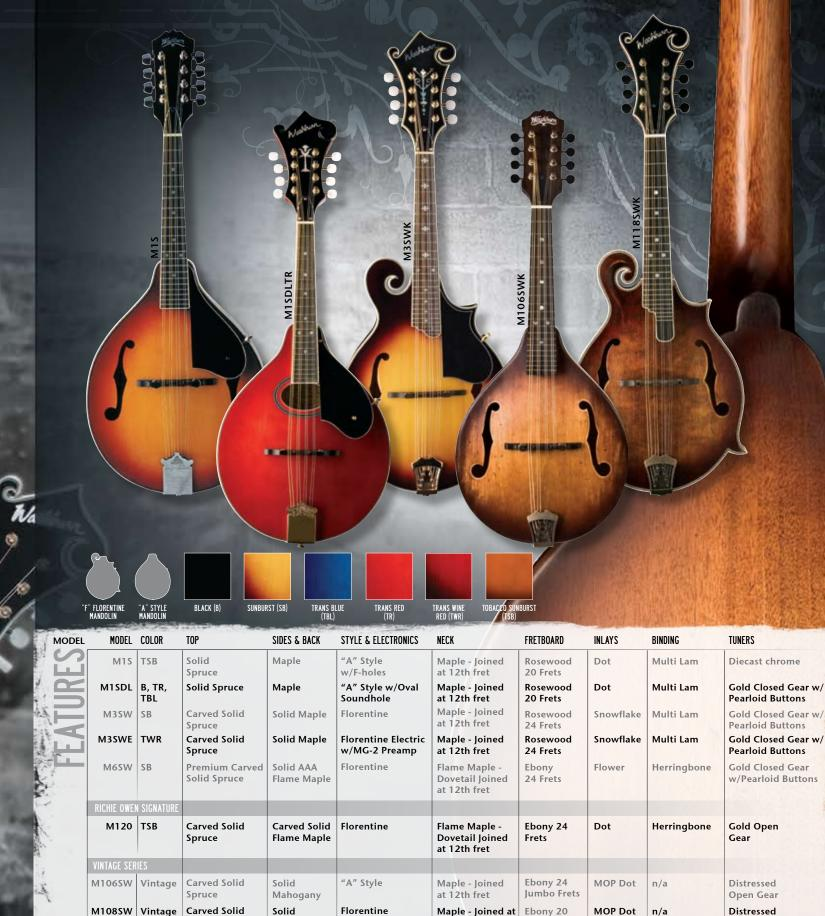
Signature/Vintage Series: 31mm

#### BRIDGE

Adjustable Rosewood Signature/Vintage Series: Adjustable Ebony

#### STRINGS

D'Addario™



Mahogany

Solid Flame

Solid Flame

Maple

Maple

"A" Style

Florentine

Spruce

Carved Solid

M116SW Vintage

M118SW Vintage Carved Solid

12th fret

Flame Maple -

at 12th fret

at 12th fret

Dovetail Joined

Flame Maple -

**Dovetail Joined** 

Jumbo Frets

Jumbo Frets

Ebony 20

Ebony 24

Jumbo Frets

RICHIE

Washburn www.washburn.com

Open Gear

Distressed

Open Gear

Distressed

Open Gear

Ivoroid

Ivoroid

Herringbone/

Rope Purfling

Herringbone/

Rope Purfling



"Back in the day, banjos were mainly played by women. As a result, the instrument developed with a very narrow fretboard. We've given the B160 a wider fretboard to accommodate bigger fingers. We've also moved the 5th string nut between the 5th and 6th fret for improved tone, sustain and intonation.."

WWW.WASHBURN.COM

#### **SERIES**

#### HEAD

Remo® Head B120K Model: Distressed Remo® Head

Maple w/Ebony Tip

#### FRETBOARD

**Rosewood 22 Frets** B17K Model: **Ebony 22 Frets** 

#### STRINGS

D'Addario™



### RESONATOR SERIES

"Overall I was just blown away with the Washburn R45 and it has brought back that stoke and excitement in my guitar playing. I feel the same exhilaration that I had as a groom when I played my first chord or caught my first wave! I get excited to play it and it has now become a permanent part of my quiver."

• PRODUCT REVIEW
GUITAR-FOR-JAZZ.COM

# FEATURES

FINISH Gloss

....

INLAYS

Offset Dot

BINDING

White Multi-Ply

BRIDGE

Aluminum Spider Bridge w/Maple & Ebony Top Saddle

TUNERS

**Chrome Die-cast** 

STRINGS

D'Addario™



MODEL	MODEL	COLOR	ТОР	SIDES & BACK	STYLE & ELECTRONICS	NECK	FRETBOARD	SCALE	NUT WIDTH	BRIDGE
<b>ES</b>	R15S	TSB	Mahogany	Mahogany	Spider Resonator	Mahogany Square Neck Joined at 12th fret	Rosewood 19 Frets	25"	47.6mm	Aluminum Spider Bridge w/Maple & Ebony Top Saddle
TUF	R15R	TSB	Mahogany	Mahogany	Spider Resonator	Mahogany Round Neck Joined at 12th fret	Rosewood 19 Frets	25"	43mm	Aluminum Spider Bridge w/Maple & Ebony Top Saddle
FEA	R15RCE	TSB	Mahogany	Mahogany	Spider Resonator Cutaway w/Single Coil 1V/1T Pickup	Mahogany Round Neck Joined at 12th fret	Rosewood 20 Frets	24.75"	43mm	Aluminum Spider Bridge w/Maple & Ebony Top Saddle
	R45RCE	TRH	Flame Maple	Flame Maple	Spider Resonator Cutaway w/Single Coil 1V/1T Pickup	Hard Maple Round Neck Joined at 12th fret	Rosewood 20 Frets	24.75"	43mm	Aluminum Spider Bridge w/Maple & Ebony Top Saddle

Washburn





"What has kept me at Washburn is their determination to create a great company offering great instruments at all price levels. They share my point of view that an entry level player should have quality at a realistic price and the professional shouldn't be gouged for being able to afford a premium instrument. They continue to show their readiness to do whatever is necessary to reach that goal".

**SERIES** 

#### STYLE

Single Cutaway Idol

#### TRUSS ROD

**Double Adjustable** 

#### **NUT WIDTH**

43 mm

#### FRETBOARD

Rosewood 22 Frets

#### SCALE

24.75"

#### BRIDGE & TAILPIECE

Tune-o-matic / Stoptail

#### TUNERS

Chrome Die-cast

#### CONTROLS

2V/2T - 3 way toggle

#### STRINGS

B-B-D-B-B-

D'Addario™



**MODEL** WINDLX

MODEL COLOR WIN14 B, WH, WA WIN14 FTR

WINSTD B, WH, G, TSB

FBB, FTSB

Basswood Basswood w/Flame Maple Veneer

BODY

Mahogany w/ Maple Cap

Mahogany w/ Mahogany Maple Cap & Flame Set-neck Maple Veneer

Maple Bolt-on Dot

Maple Bolt-on Dot n/a Mahogany Set-neck **Pearl Wing** 

Single Ply Pearl Wing 5 Ply

2 x Humbucker

**PICKUPS** 

BINDING

n/a

Cream

CHREETID)

THE WOOD IN

2 x Humbucker

2 x Duncan USM Humbucker

2 x Duncan USM Alnico-5 Humbucker





## R SERIES

"Have no doubts that Washburn's RX 80 will serve you well in studio as well as on stage. Take good care of it, and RX 80 will endure traveling, temperature changes; nothing can harm its beautiful looks or functionality."

-PRODUCT REVIEW Chorder.com

#### **SERIES**

TURES

#### TRUSS ROD

Double Adjustable

#### **NUT WIDTH**

43 mm

#### FRETBOARD

Rosewood 24Frets RX6 Model: Rosewood 22 Frets

#### INLAYS

Dots

#### SCALE

25.5" RX6 Model: 22.75"


#### CONTROLS

1V/1T - 3 way toggle

#### STRINGS

D'Addario™







Great feeling, great playing mid price Jazz box. The playability is excellent, this is one of the more comfortable necks I've played.

- PRODUCT REVIEW
GUITAR-FOR-JAZZ.COM

Double Adjustable



TOBACCO SUNBURST (TS)







L	MODEL	COLOR	STYLE	BODY	INLAYS	BINDING	BRIDGE & TAILPIECE	TUNERS	PICKUPS	CONTROLS
	J3	Natural, TS	Jazz Box w/ Florentine Cutaway	Maple Top, Back & Sides	Block	7 ply Black/ Cream	Rosewood w/ "W" Tailpeice	Grover® 18:1 Rotomatic Chrome	2 x Humbucker	2V/2T - 3 way toggle
	J5	TS	Jazz Box w/ Venetian Cutaway	Flame Maple Top, Back & Sides	Abalone Split Block	7 ply Black/ Cream	Rosewood w/ "W" Tailpeice	Grover® 18:1 Rotomatic Gold	2 x Humbucker	2V/2T - 3 way toggle
-	J600	Vintage Matte	Jazz Box w/ Venetian Cutaway	Spruce Top, Flame Maple Back & Sides	MOP Block	6 ply Black/ Cream	Adjustable Ebony Bridge w/ Bone saddle / Ebony Tailpeice	Grover® 18:1 Rotomatic Distressed Brass w/ black buttons	1 x Mini Floating Humbucker	1V/1T
	J7V	Natural	Jazz Box w/Bigsby	Spruce w/ Quilt Maple Back & Sides	Abalone Split Block	7 ply Black/ Cream	Tune-o-matic w/ Rosewood base / Bigsby® Vibrato	Grover® Imperial Gold	2 x Humbucker	2V/2T - 3 way toggle

Washburn www.washburn.com

0



"1990, sitting on the porch on a smoldering summer night in Massachusetts. Just me and one of my best friends, my Washburn. For a few glorious minutes, a cool breeze sweeps in on us carrying in the wind a G major, a C, and A minor and a D major, the rest is history...More Than Words."

- NUNO BETTENCOURT

Washburn www.washburn.com

#### SERIES

TRUSS ROD

Double Adjustable

**NUT WIDTH** 

43 mm 7 String Models: 48 mm

INLAYS

N2TATTOO Model: Mourning Widow

SCALE

25.5"

BRIDGE & TAILPIECE

Floyd Rose®

TUNERS
Grover® 18:1 Chrome

CONTROLS

1V push/pull - 3 way toggle

. . . , , ,

STRINGS

D'Addario™



M	MODEL
	R
N2TATT	ATC
MADE	H
1	270
1	

N7 Vintage

N7E PNM

MODEL	COLOR	ZIALE	RODA	FKEI
N2	NM, PS	Nuno - Stephen's Cutaway	Basswood	Ros 22
N2	Vintage	Nuno - Stephen's Cutaway	Alder	Ros 22
N2TATTOO	Natural Matte	Nuno - Stephen's Cutaway	Mahogany	Ros 22
N24	Vintage	Nuno - Stephen's Cutaway	Alder	Ros 22
MADE IN THE	USA			
N4E	SANM	Nuno - Stephen's Cutaway	Swamp Ash	Ebo 22
N4E	PNM	Nuno - Stephen's Cutaway	Padauk	Ebc 22
N4	Vintage	Nuno - Stephen's Cutaway	Alder	Ebo

Nuno 7-string - Stephen's Cutaway Alder

Nuno 7-string - Stephen's Cutaway Padauk

22 Frets	& Humbucker neck
Rosewood	Bill Lawrence™ L500
22 Frets	bridge & Humbucker neck
Rosewood	Bill Lawrence™ L500
22 Frets	bridge & Humbucker neck
Rosewood	Bill Lawrence™ L500
22 Frets	bridge & Humbucker neck
Ebony	Bill Lawrence™ L500 bridge &
22 Frets	Seymour Duncan® '59 neck
Ebony	Bill Lawrence™ L500 bridge &
22 Frets	Seymour Duncan® '59 neck
Ebony	Bill Lawrence™ L500 bridge &
22 Frets	Seymour Duncan® '59 neck
Ebony	Seymour Duncan® Distortion
22 Frets	bridge & '59 neck
Ebony	Seymour Duncan® Distortion
22 Frets	bridge & '59 neck

# PAUL STANLEY STANLEY

"I believe in all my signature models because they are based on the tried and true elements and combinations that have made the great iconic guitars of the past sixty years remain the benchmark. By injecting that familiarity with an aggressive style and edge, I've created something I call "History With An Attitude". My guitars feel and sound like the guitars I grew up wanting, playing and collecting."



#### NECK

**Mahogany Set Neck** 

#### TRUSS ROD

**Double Adjustable** 

#### NUT WIDTH 43 mm

SCALE

#### 24.75"

TUNERS Grover® 18:1 Chrome

#### STRINGS

D'Addario™





WWW.WASHBURN.COM

DEL	MODEL	COLOR	STYLE	BODY	FRETBOARD	INLAYS	BINDING	BRIDGE & TAILPIECE	PICKUPS	CONTROLS
NES	PS7000	НВ	Paul Stanley Preacher	Mahogany w/ Flame Maple Cap	Rosewood 22 Frets	MOP Trapezoid	Cream Single Ply	Tune-o-matic / Stoptail	2 x Humbucker	2V/2T -3 way toggle
410	PSV2000	B, WH	Paul Stanley V	Mahogany	Ebony 22 Jumbo Frets	Pearl / Abalone Split Block	n/a	Tune-o-matic / Stoptail	1 x Humbucker	1V/1T
	MADE IN	THE USA								8,
=	PSV2200	B, WH, CM, RS		Mahogany	Ebony 22 Jumbo Frets	Pearl / Abalone Split Block	Cream Single Ply	Tone Pros® Tune- O-Matic with Tone Pros® Stop Tailpeice	1 x Seymour Duncan® JB	1V/1T
	PS2012	B, WH	Paul Stanley 2012	Mahogany	Ebony 22 Jumbo Frets	Pearl / Abalone Split Block	n/a	Tone Pros® Locking Tune- O-Matic	2 x Seymour Duncan® SM3 Mini Humbucker	2V/2T - 3 way toggle

50

5



"I've been working with Washburn for years now, and after the success of my line of acoustic basses, we are ready to launch my line of signature electric basses, THE HAMMER! I have combined all of my years of experience with the expertise of Washburns' master builders to come up with a line of basses that will enable you to greatly expand your horizons as a bass player. The combinations of tones available on these instruments combined with the sleek body design, light weight and huge tone has added a new voice to my bass vocabulary."



# **FEATURES**

STYLE

The Hammer

TRUSS ROD **Double Adjustable** 

**NUT WIDTH** 

42 mm SHBH1/3 Models: 41 mm

FRETBOARD

Rosewood 24 Frets

SCALE 34"

STRINGS

GHS





BLACK (B)	NATURAL MATTE (NM)	RED SPARKLE (RS)		
ODEL	MODEL COLOR	BODY		







IODEL	MODEL	COLOR	BODY	NECK	INLAYS	BRIDGE & TAILPIECE	TUNERS	PICKUPS	CONTROLS
F	SHB30	B, SVS	Basswood	Maple Bolt-on	Dot	Hardtail	Diecast Black	Passive J style pickups	2V/1T
	SHB40	RS, TNG	Mahogany	Maple Bolt-on	Yin Yang/ Bass Clef	Hardtail	Diecast Black	Active J & MM style pickups	1V/1T, Blend
-FA	SHB60	Natural Matte, TSS	Alder	Maple Bolt-on	Yin Yang/ Bass Clef	Hardtail w/ Piezo saddles	Diecast Black	Active J & MM style pickups + Piezo	1V/1T, Blend Piezo volume
	MADE	IN THE USA							
	SHBH3	Natural Matte, TNG	Alder	Maple w/Radial Neck Joint	Dot	Black Hipshot® w/Piezo Pickups	Black Hipshot® Lollipop w/ D-Tuner	Exclusive EMG® X Series Stu Hamm with Piezo Preamp	2V/1T & Piezo Volume

Washburn www.washburn.com

### TAURUS BASS SERIES

"I've owned the T24 Bass for about three years now. I'm mainly an acoustic or electric guitarist but every now and then I like to slap some bass and man you can't beat this quality for the price. The neck just feels good too. Has a nice action. The pickups will give you a wide range of tones from super bassy to a punchy treble. Love her."

DANIEL LAMANNA
OCT 2010

#### SERIES

EATURES

STYLE

4-String Bass

TRUSS ROD

Double Adjustable

NUT WIDTH 42 mm

FRETBOARD

Rosewood 24 Frets

SCALE 34"

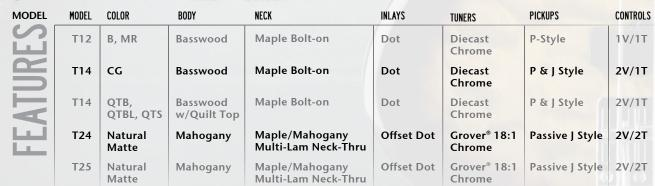
BRIDGE & TAILPIECE

Hardtail STRINGS

D'Addario™



.





# WASHBURN PACKS

## WASHBURN ACCESSORIES



a description				my different control of		
PACK	MODEL	COLOR	STYLE	TOP	SIDES & BACK	
	WD10PACK	Natural	Dreadnought Pack	Spruce	Mahogany	1
<b>\( \)</b>	WD10CEPACK	Natural	Cutaway Dreadnought Pack	Spruce	Mahogany	-
	M1K	TSB	A Mandolin Pack	Spruce	Maple	100
Y.	МЗЕК	TSB	F Mandolin Pack	Spruce	Maple	
	B8K	Natural	Banjo Pack	Remo Head	Mahogany	4



MODEL	MODEL	STYLE	SIZE
S	ACOUSTIC AMPLIFIERS		
	WA30	Brown / 30 watt	n/a
	WA20	Brown / 20 watt	n/a
EATUR	GUITAR STANDS		
	GS10 / GS11	Stand	Acoustic Guitar / Electric Guitar
	CASES & GIGBAGS		
	GB70	Gigbag	Acoustic Guitar
	GB4 / GB6	Deluxe Gigbag	Electric Guitar / Electric Bass
	GCDNDLX / GCGADLX	Deluxe Hard Case	Dreadnought Acoustic Guitar / Grand Auditorium Acoustic Guitar
	GB3 / GB40	Gigbag	Electric Bass / Electric Guitar
	GCMJDLX / GCJDLX / GCPJDLX	Deluxe Hard Case	Mini Jumbo Acoustic Guitar / Jumbo Acoustic Guitar / Petite Jumbo Acoustic Guitar
	GCEADLX	Deluxe Hard Case	Florentine Festival Guitar
	BC82	Case	Banjo
	MC90 / MC92	Case	A Style Mandolin / F Style Mandolin
	BC80	Case	B9 Banjo
	ROGC	Case	Rover









PAUL STANLEY





Washburn. www.washburn.com

## WASHBURN ARTISTS























WWW.WASHBURN.COM







COPYRIGHT © FEB. 2012 WASHBURN GUITARS. UNAUTHORIZED REPRODUCTION OF THIS CATALOG IS A VIOLATION OF APPLICABLE COPYRIGHT LAWS. PRODUCT SPECIFICATIONS ARE SUBJECT TO CHANGE WITHOUT NOTICE.

